Self-scheduling Mammograms within Conemaugh MyChart

NOTE: You must have your provider order your Screening Mammogram in order to self-schedule your mammogram. Only screening mammograms are enabled to self-schedule.

1. Once your provider has ordered your Screening Mammogram, you can schedule from various places with your Conemaugh MyChart account.

1. Under Welcome! Click on:

Make an appointment. We have sent you a new scheduling ticket.

Schedule an Appointment

Appointments you need to schedule

Bilateral Mammogram Screening
With X-Ray - Breast Imaging
Ordered by Bernard A Leech, DO
Schedule before 12/11/2020

SCHEDULE NOW

2. Then select "Schedule Now"

Conemaugh MyChart "To Do List

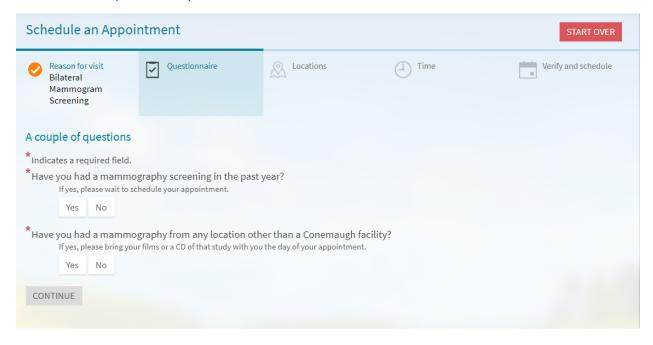
Bilateral Mammogram Screening Ordered by Bernard A Leech, DO on Oct 11, 2019 Expected: Oct 11, 2019

Expires: Dec 9, 2020

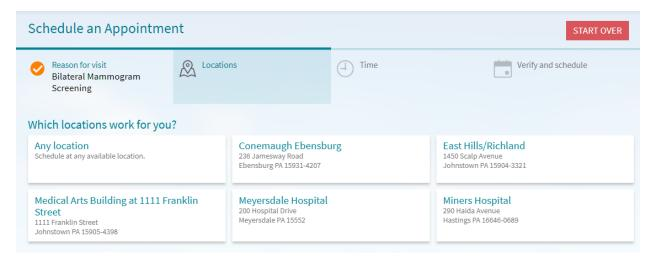
SCHEDULE

1. Select "Schedule"

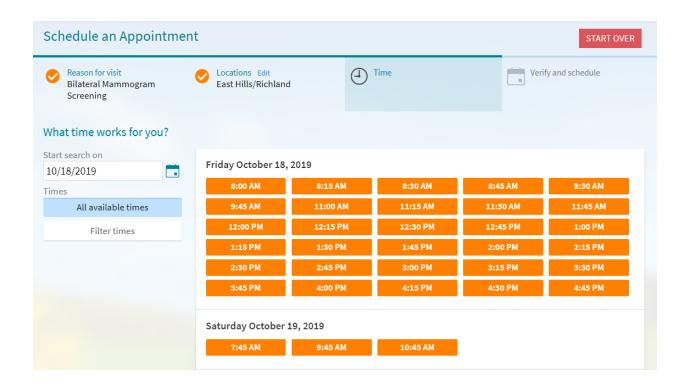
2. Complete the 2 questions.



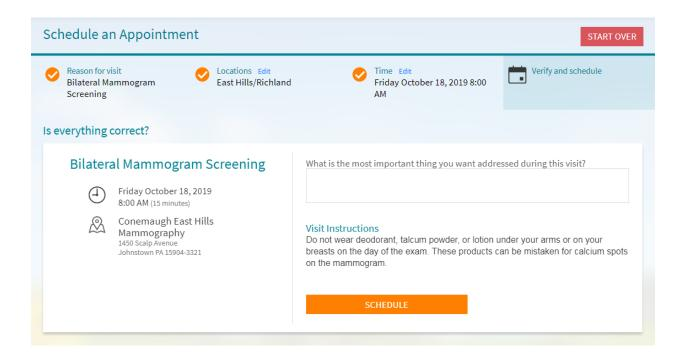
3. Select your location.



4. Select your preferred date and time.



5. Select "Schedule" to finish your appointment.



6. Note your scheduled appointment under "Appointment Details." Complete optional confirmation and/or eCheck-in.

